


BR7011R/L

July 2023

SUPERSEDES ALL PREVIOUS ISSUES

# **ASSIST GRAB RAIL**

SHOWER GRAB RAIL (L&R OPTIONS) STAINLESS STEEL 32mm diameter

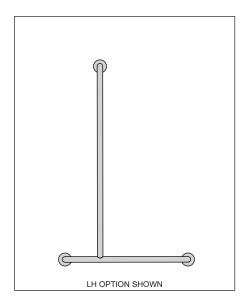




# **ASSIST GRAB RAILS**

### SHOWER GRAB RAIL





- Provides sturdy hand grip support in showers or for general purpose assistance
- Quality construction in satin finished 304 stainless steel
- Suitable for installation in domestic or commercial installations
- 32mm diameter rail for comfortable grip
- Left/Right installation options available
- Secure concealed flange fixing system

#### **Provided**

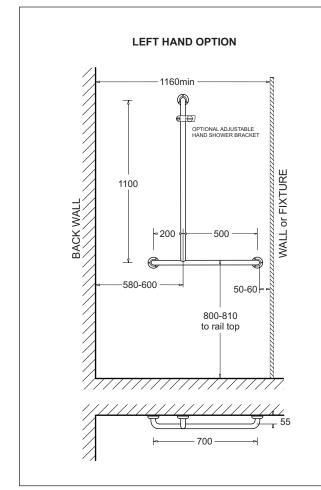
Item	Description	Code
Grab Rail	Shower Grab Rail - Left Hand	BR7011L
Grab Rail	Shower Grab Rail - Right Hand	BR7011R

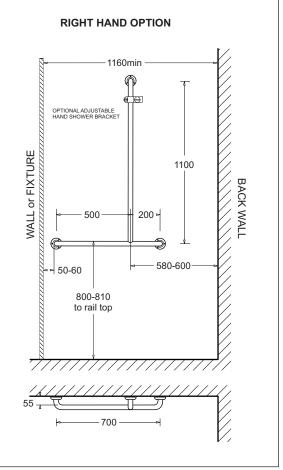
### Optional





ARRANGEMENT DRAWINGS SHOWING KEY DIMENSIONS AND INSTALLATION REQUIREMENTS FOR AS1428.1COMPLIANCE







JTFN18

July 2023

SUPERSEDES ALL PREVIOUS ISSUES

# FERLA/FELINO

SHOWER PACK JTFN18
Triple Function Hand Shower

Triple Function Hand Shower 1.7m Hose

Wall Inlet with Back-Flow Prevention Device












# FERLA/FELINO



### TRIPLE FUNCTION HAND SHOWER SET WITH BACK-FLOW PREVENTION DEVICE

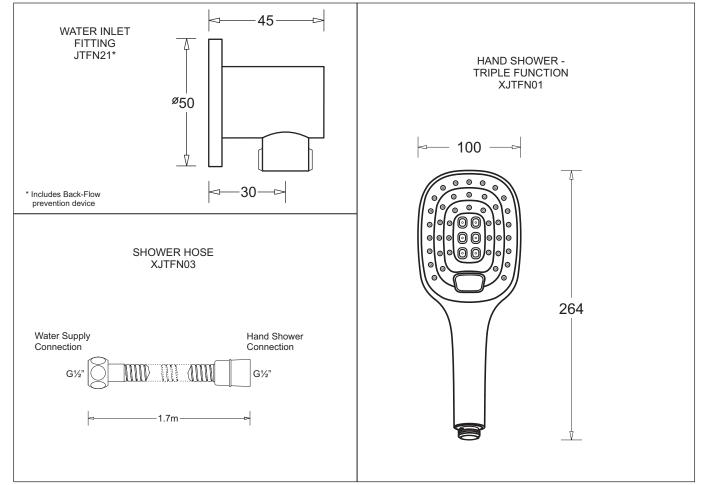


- Chrome finished ABS triple function hand shower
- Chrome plated, water inlet fitting (wall mounted) with Back-Flow prevention device
- 1.7m chrome finished shower hose
- Hand shower attractive chrome face and silicone nozzles
- WELS 3 Star, 8.5L/min. S14882

#### Contains

Item	Description	Code
Hand Shower	Ferla/Felino Triple Function Hand Shower	XJTFN01
Shower Hose	Chrome Finished Shower Hose - 1.7m	XJTFN03
Water Inlet	Chromed Brass Wall Mount Inlet + BF Prev.	JTFN21

#### **DIMENSIONS**



# HAND SHOWER BRACKET FOR ASSIST GRABRAILS



CODE: CAC02

#### **FEATURES**

- Bracket mounts to a 32mm vertical grabrail
- Reversible for left/right fitting
- Positive location and holding of the hand shower
- Slide/lock adjustability to accommodate different shower heights
- Click/lock settings to change spray shower angle
- Durable chrome finish
- Quick and easy installation

#### **MODEL**

Hand shower bracket	Chrome	CAC02
---------------------	--------	-------

#### WARRANTY

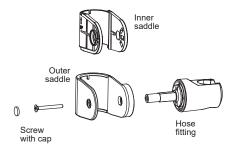
Accessories 10 years product replacement -refer to T&Cs at www.johnsonsuisse.com.au

This bracket is included as a component in a set with shower rail and hand shower\*:

- BR7011L.JTFN LH shower rail + JTFN18 hand shower and hose
- BR7011R.JTFN- RH shower rail + JTFN18 hand shower and hose
- BR1090.JTFN- Vertical Shower rail + JTFN18 hand shower and hose
  - \* Wall elbow hose connection with check valve is also included

### **COMPONENTS**

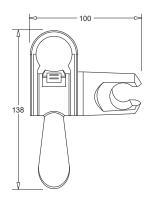












### **ASSEMBLY**

- Disassemble the bracket to enable it to be placed over the grabrail.
- Reassemble the shower bracket over the grabrail following the sequence 1,2,3,4.
- When unlocked the shower bracket assembly can slide up or down the grabrail.
- The locking lever should be in the 'middle' position for assembly

